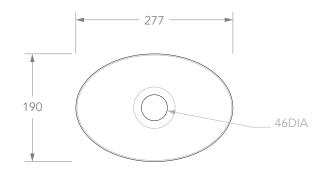


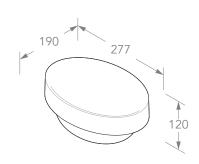
PRODUCT:	CLIFTON MINI ALL DOOR 470 WH	
CODE:	CLIMDS0470WHC**	
MOUNTING:	WALL HUNG	
SIZE:	470W X 392H X 251D	
CONFIGURATION:	RIGHT OR LEFT HINGE PLACEMENT	
VERSION: 01	DATE: 01.03.22	

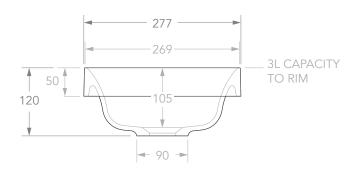


	CONTACT INFORMATION:]
	EMAIL:	ORDERS@ADPAUSTRALIA.COM.AU	1
PHONE: +61 2 4271 2444 ADDRESS: 37-45 GLASTONBURY AVE, UNANDERRA NSW 25		+61 2 4271 2444	1
		37-45 GLASTONBURY AVE, UNANDERRA NSW 2526	1
		UNANDERRA NSW 2526	
Г	DRAWN BY:	PHILLIP BORGES	1

NOTES:
ALL DIMENSIONS ARE NOMINAL AND SUBJECT TO CHANGE.
DO NOT DRILL OR ROUGH IN UNTIL YOU HAVE RECEIVED AND MEASURED YOUR PRODUCT.
ALL DIMENSIONS ARE IN MILLIMETRES.
DO NOT MEASURE FROM DRAWING.
ADD SUFFIX TO CODE FOR CHERRY PIE (CP), CAESARSTONE (CS), FRIDAY HYBRID (FD).









PRODUCT	JOY	MATERIAL	SOLID SURFACE	
CODE	TOPSJOY2819**	COLOUR	WHITE	
STYLE	SEMI INSET	FINISH	** GLOSS (WG), MATTE (WM)	
DIMENSIONS	277W X 190D X 120H		A also	
CAPACITY	3L TO RIM		/A ()()	
VERSION 4	DATE 23/04/2020		3:13	

NOTES:
ALL DIMENSIONS ARE NOMINAL. DO NOT DRILL OR ROUGH IN UNTIL YOU HAVE RECEIVED AND MEASURED YOUR PRODUCT.

BASIN SUITS 32MM WASTE. ADP UNIVERSAL PLUG AND WASTE RECOMMENDED (SOLD SEPARATELY). BASIN CUT-OUT IS 264 X 184 OVAL. CUT-OUT DXF DOWNLOAD AVAILABLE AT ADPAUSTRALIA.COM.AU ALL DIMENSIONS ARE IN MILLIMETRES. DO NOT MEASURE FROM DRAWING.