Glacier Semi-Recessed Vanity (Page 1 of 2) AdD



	Email: c	orders@adpaustralia.co	om.au Phone: (02) 4271 2444	
Store:			Order Date:	
Store Contact Name:			Purchase Order Number:	
Store Phone Number:			Quote Number: (If applicable)	
Natar				
Notes:				
Vanity Configuration			4) Benchtop & Basin (Ignore if selected cast marble moulded tops)	
Door & Drawer	All-Drawer	All-Door	Benchtop	y
Slim, WH	Slim, WH	Slim, WH	20mm Cherry Pie 12mm D	urasein 20mm Caesarstone Minera
51111, 7711	Jiiii, VVII	Siiii, W		
			Colour:(For benchtop upgrade options - See n	ext page)
Twin, WH	Twin, WH	Twin, WH	Basin - ADP basins only, refer to A (Only available for benchtop option / Semi-Recessed b	
			(Only available for benchtop option / Semi-Recessed b	asins only)
			Product Code:	Colour:
Tita ENA	Ti. TNA	Ta. EM	Product Name:	
Trio, FM	Trio, FM	Trio, FM		
			(5) Taphole Location	
			0 tap hole - please specify:	
			Drilling own Wall Taps	In basin
(2) Vanity Size, To	op & Configurati	ion	Dinning Own Wan Taps	111 543111
			3 tap holes	
Semi-Recessed Cast Mark 600 Centre Bowl	750 Centre Bowl	900 Centre Bowl	1 tap hole - please specify location	on:
1200 Centre Bowl	750 Centre Bown	700 Centre Bown		
			(6) Handles	
Semi-Recessed Benchtop 600 Centre Bowl	(Cherry Pie & Caesarstone) 750 Centre Bowl	750 Left Bowl	Bevel-Grip Hand	ام
750 Right Bowl	900 Centre Bowl	900 Left Bowl	bever-onp Hand	
900 Right Bowl	1050 Centre Bowl	1050 Left Bowl	Handle Name:	
1050 Right Bowl	1200 Centre Bowl	1200 Double Bowl	Handle Finish:	Handle Size:
1200 Left Bowl	1200 Right Bowl	1500 Centre Bowl	(Premium handles are included with Pro models at	no extra charge, Lite models incur extra charge)
1500 Double Bowl	1500 Left Bowl	1500 Right Bowl	7 Plug & Waste Color	IF.
1800 Centre Bowl	1800 Double Bowl	1800 Left Bowl	riug & Waste Color	AI .
1800 Right Bowl			Chrome (supplied with vanity)	Brushed Nickel (additional cost)
Drawer Side (Please select for 75)	0 - 1200 centre bowls, only for Door &	Drawer models)	Gloss White (additional cost)	Brushed Brass (additional cost)
Left Hand Drawers Right Hand Drawers		Matte White (additional cost)	Brushed Copper (additional cost)	
	_		Matte Black (additional cost)	
3 Vanity Interio	r & Exterior		For custom options, see next	: page.
Vanity Interior				
Glacier Lite Glacier Pro				
(Fresh White) Vanity Exterior	(Premium Gr	apnite)		
Woodgrain	Silk	Polyurethane		
**Oodgraffi	JIIK	i Siyuretilarie		
Colour:				

(Check ADP website for non-standard colours available, surcharges apply).

Upgrade Options (surcharges apply)

Add splashback to vanity (Min 90mm / Max 250mm)

Height: _

Left Drawer Add In-Drawer Power Point -Right Drawer (Not available for Shelf Vanity) Note: Excluding top drawer in Twin & Trio models.

Upgrade to Classic Cabinet Fronts $_{(Polyurethane\ finish\ only)}$

Choose from the following designs:

Shallow Shaker 20











V-Groove 30





Fillers & Infills (surcharges apply)

Against Wall

Use when a drawer is up against a wall or when the wall is out of plumb.

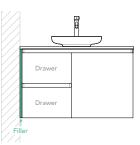
Left Side

Right Side

Filler (no changes will be made to the cabinet, installer to trim filler strip down to size on site if needed)

OR

Infill (reduce the cabinet by 10mm)



OR

Deep Shaker 60

V-Groove 90

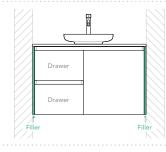
Between Wall*

Use when the vanity is going in between two walls.

Infill x 2

(reduce the cabinet by 20mm)

*Not recommended for use with ceramic tops.



Against Wall with Architrave

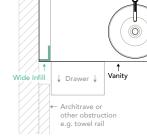
Use when the drawer will not clear an architrave or obstruction (e.g. towel rail).

Wide Infill

60-100mm Infill (please specify):

Vanity Drawing

mm



(Cabinet width adjusted to suit)

Custom Options (surcharges apply)

Custom Width

Please specify overall benchtop size, cabinet will be made to suit

mm* Min 300mm, Max 2200mm with benchtop Max 2400mm cabinet only (no benchtop)

*Total width including infills (if used)

Custom Depth

Please specify overall benchtop size, cabinet will be made to suit

mm (Min 420mm, Max 520mm with benchtop)

Custom Height

Please specify overall height, excluding benchtop thickness

Slim (380-480mm) Twin (481-680mm) **Trio** (681-880mm)

> Note: The default Kick Height is 100mm please specify below if custom height is required.

Kick Height: Overall Height:

mm (100-200mm)



I understand that this is a made to order product. The manufacturing process of this product will commence within 24 hours of receipt, therefore we are unable to accept alterations or cancellation after 24 hours. *This order form is for store use only*

Customer Signature Date



